Viking Supply Ships

Christian W. Berg Chief Executive Office





Disclaimer

This presentation (the "Presentation") has been prepared solely for information purposes in connection with Viking Supply Ships (the "Company").

This Presentation nor any part of it shall form the basis of, or be relied upon in connection with any offer, or act as an inducement to enter into any contract or commitment whatsoever. No representation or warranty is given, express or implied, as to the accuracy of the information contained in the Presentation.

This Presentation contains certain forward-looking statements relating to the business, financial performance and results of the Company and/or the industry in which it operates. Forward-looking statements concern future circumstances and results and other statements that are not historic facts. The forward-looking looking statements, contained in this Presentation, including assumptions, opinions and views of the Company or cited from third party sources are solely opinions and forecasts which are uncertain and subject to risks. A multitude of factors can cause actual events to differ significantly from any anticipated development.

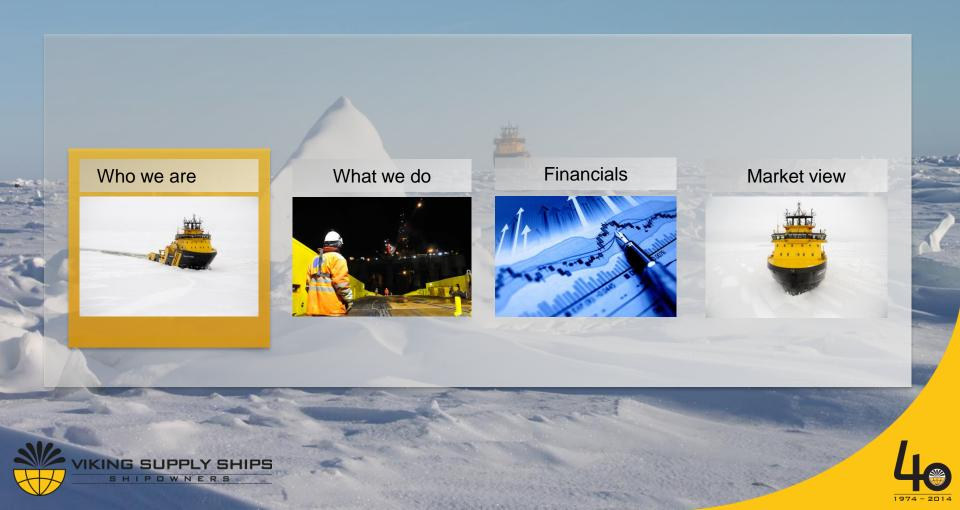
Neither the Company, nor any of its parent or subsidiary undertakings or any such person's officers or employees guarantees that the assumptions underlying such forward-looking statements are free from errors and omissions nor does any of them accept any responsibility for the future accuracy of the opinions expressed in this Presentation or the actual occurrence of the forecasted developments.

The information contained herein has been prepared to assist the Recipients in making their own evaluation on the Company and does not purport to contain all information that they may desire. In all cases, the Recipients should conduct their own investigation and analysis of the Company, its business, prospects, results of operations and financial condition as well as any other information the Recipients may deem relevant. The Company does not make any representation or warranty, express or implied, as to the accuracy or completeness of this Presentation or of the information contained herein and neither of such parties (including without limitation their directors, employees, representatives and advisors) shall have any liability for the information contained in, or any omissions from, this Presentation, nor for any of the written, electronic or oral communications transmitted to the Recipients (including without limitation its directors, employees, representatives and advisors).

The information contained in this Presentation is not directed to and shall not be accessible by persons residing in, or located, in the United States, Canada, Japan or Australia.







Celebrating 40 years of excellence



Founded in 1974 by Bendt R. Rasmussen.



A key player in the North Sea Offshore market through 4 decades.



Continuous focus on Anchor Handling Tug Supply Vessels.



The first OSV to the North Pole.







Viking Supply Ships in short

Rederi AB Transatlantic







Kistefos

Christen Sveaas has through his fully owned investment company, Kistefos, been a majority owner of Viking



Supply Ships (through Transatlantic) since 1989. Kistefos has a long term investment strategy for the OSV business.

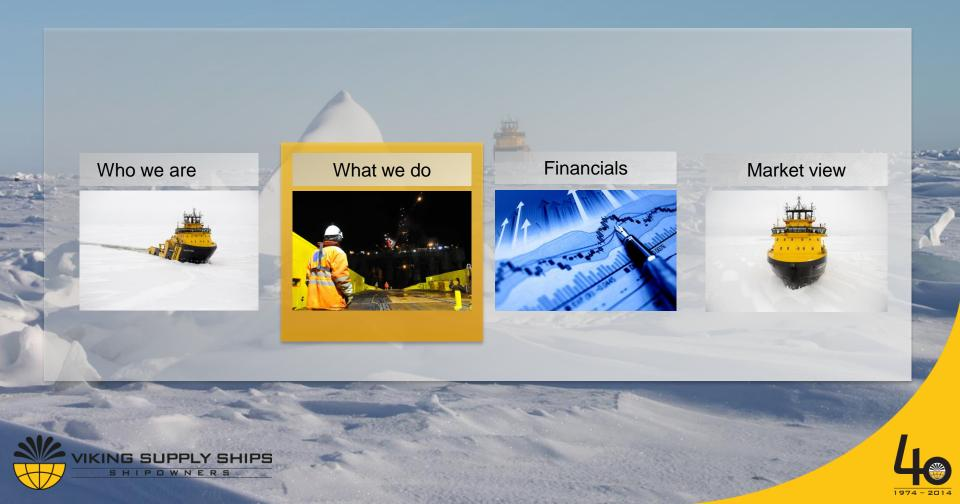
VSS quick facts

- Viking Supply Ships is owned by the Swedish company Rederi AB Transatlantic
- Rederi AB Transatlantic is listed at the Stockholm Stock Exchange
- Headquarter in Copenhagen, Denmark
- Shore staff is about 50, offshore staff of about 600
- Total fleet value of NOK 4 billion









Fleet overview

	Loke Viking class	ke Viking class Tor Viking class		Frigg Viking class	SBS Cirrus	
	With it's high ice-class and winterization the	Combined Ice-breaker and AHTS suitable in	Medium sized AHTS suitable for world-wide	Medium sized PSV vessels with DP-2.	Large North Sea PSV with good	
	Loke Viking class is the ideal vessel for sub-arctic operations	harsh environment operations as well as the arctic	operations, with a proven track-record in the North Sea		stationkeeping and DP 1	
Vessels	4	3	1	5	1	
Design	VS-4622L	KMAR 808	Moss Mar 424	VS-470 Mk II	UT 705	
Build year	2010-2012	2000-2001	2003	2003-2007	1985	
Ice-class	Ice 1A, deice C	Icebreaker Ice-10	N/A	N/A	N/A	
BP/ deck	235 tonnes bollard pull	202 tonnes bollard pull	180 tonnes bollard pull	710 sq. meters	864 sq. meters	





Third business segment adding stability

AHTS

Modern fleet comprising of large AHTS with mainly high ice-class, likely to obtain premium rates in harsh environment areas.

PSV

Medium sized vessels suitable for the North Sea as well as other major offshore regions such as West Africa and Brazil.

Services

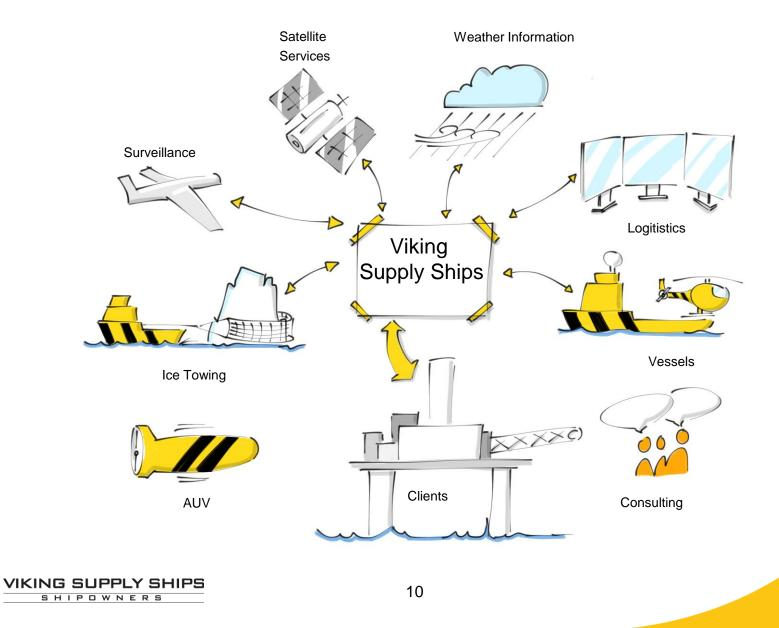
Already two significant contracts. A growing business segment for the future, which also increase the market opportunities for the ice-classed AHTS fleet.

Three solid and independent business segments adding strength to future cash-flow generating capabilities




vikingsupply.com

More than a shipowner



400



Unique competence

and experience with Ice-management





Turn-key provider of all ice management services.

Organization planning including single point of control.

Safety and operation manuals.

Weather & ice data processing Communication network.

Helicopter service.

Site specific emergency procedures.

On site research and mapping of operating area by helicopter and icebreakers.

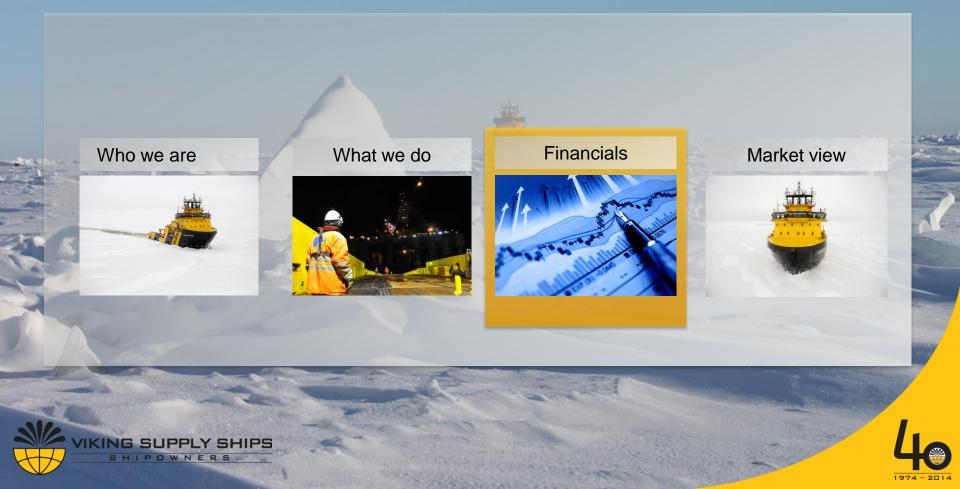
Directing of ice-breaking.



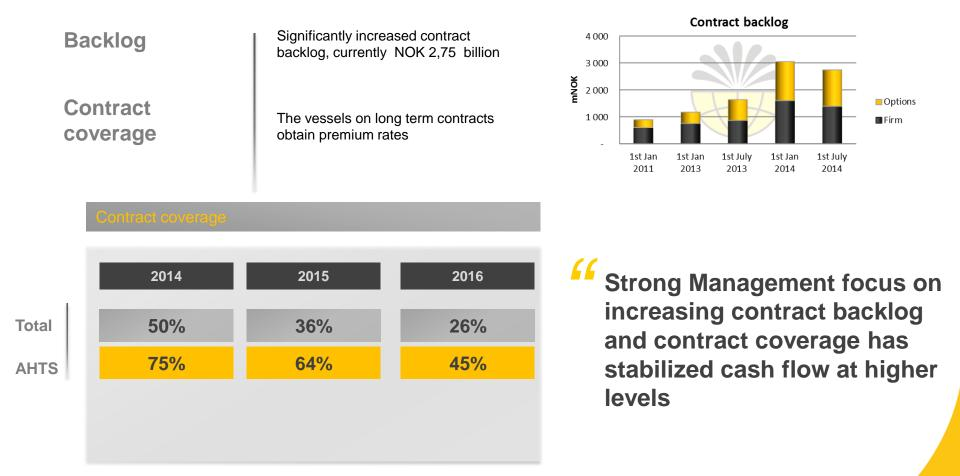








Strong contract backlog and contract coverage





vikingsupply.com

Strong development in EBITDA and Net Profit

Income statement	H1	FY	H1	FY	H1
(MNOK)	2014	2013	2013	2012	2012
Total Revenue	704,6	1006,9	447,5	897,6	410,8
Operating Costs	-514,2	-707,5	-355,7	-701,3	-358,1
EBITDA	190,4	299,4	91,8	196,3	52,8
Depreciation	-94,3	-175,6	-83,7	-177,2	-114,2
Impairment & sale of assets	0,0	-80,0	0,0	-13,6	0,0
EBIT	96,1	43,8	8,1	5,5	-61,5
Net financials	-72,0	-102,8	-73,0	-162,7	-70,3
Тах	-4,4	7,4	10,0	0,0	0,0
Profit/Loss	19,7	-51,6	-54,9	-157,2	-131,7



Revenues increased from 411 MNOK in H1 2012 to 705 MNOK in H1 2014 through improved contract coverage and development of the new service segment.



EBITDA improved from 53 MNOK in H1 2012 to 190 MNOK in H1 2014.

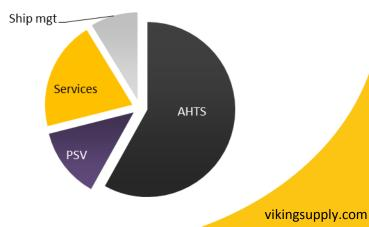


VIKING SU

SHIPOWNERS

Net profit improved with MNOK 152 from H1 2012 to H1 2014.

Revenue per segment



Positive development in cash from operations

Cash Flow	H1	FY	H1	FY	H1
(MNOK)	2014	2013	2013	2012	2012
Cash flow from Operations	138,0	121,7	1,4	40,5	-61,0
Cash Flow from Investment	-163,4	-49,4	-34,4	277,3	-13,0
Cash Flow from Financing	47,2	-31,2	46,9	-231,5	169,4
Net changes in cash and cash equivalents	21,8	41,0	13,9	86,3	95,3
Cash and cash equivalents at the start of the period	238,2	197,1	197,1	114,7	114,7
Cash and cash equivalents at the end of the period	260,0	238,2	211,0	197,1	210,0



Positive cash generation throughout the entire period.



Cash flow from operating activities increased by 199 MNOK from H1 2012 to H1 2014.



Strong balance sheet with healthy equity ratio

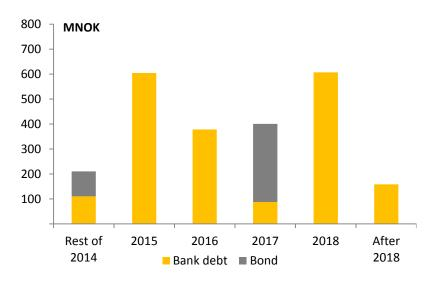
Assets	H1	FY	FY	Equity and liabilities	H1	FY	FY
(MNOK)	2014	2013	2012	(MNOK)	2014	2013	2012
				Total equity	1 751,2	1 719,2	1 722,9
Vessel & equipment	3 762,7	3 669,8	3 773,8	Long-term bond loan	304,4	359,9	295,6
Tangible fixed assets	3 762,7	3 669,8	3 773,8	Long-term bank loan	1 726,8	1 647,4	1 807,4
Financial fixed assets	31,8	68,8	91,3	Other non-current liabilities	28,5	33,1	70,1
Total Fixed assets	3 794,5	3 738,6	3 865,1	Non-current liabilities	2 059,7	2 040,4	2 173,0
Inventories	13,2	24,2	12,1	Short-term bond loan	99,6	98,8	-
Accounts receivables	170,7	118,7	111,8	Short-term bank loan	200,5	189,6	187,1
Other current receivables	139,5	83,8	51,2	Accounts payable	65,6	38,4	27,9
Cash and cash equivalents	260,0	238,2	197,1	Other current liabilities	201,3	117,1	126,4
Current assets	583,4	464,9	372,2	Current liabilities	567,0	443,9	341,4
Total asset	4 377,9	4 202,5	4 237,3	Total Equity and liabilies	4 377,9	4 203,5	4 237,3



Book equity ratio at 40 % and value adjusted equity ratio at 45 % as of 30.06.2014.



Improved debt maturity profile



Figures are basis 31st December 2013

800 700 600 500 400 300 200 100 Rest of 2015 2016 2017 2018 After 2014 2018 Bank debt ■ Bond

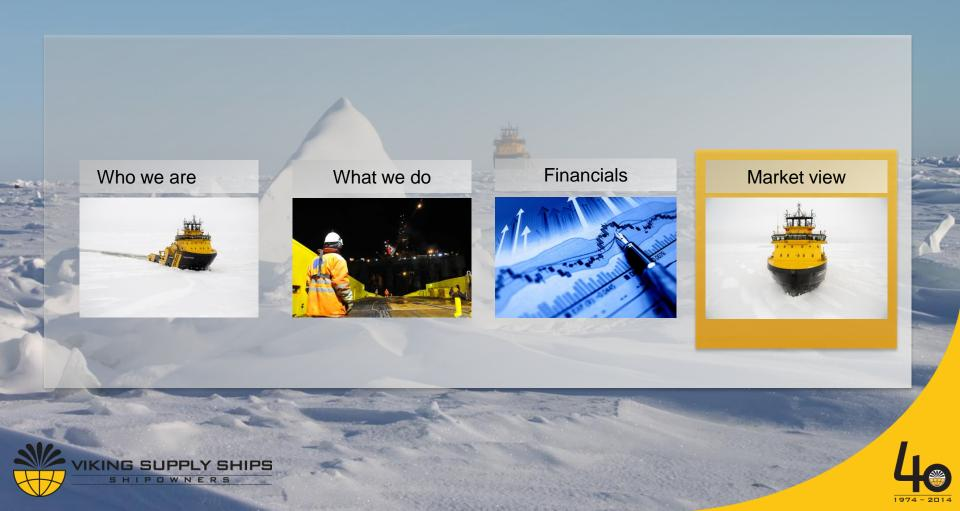
Figures after refinancing of AHTS icebreakers Tor, Balder and Vidar Viking which is expected to be completed during Q3 2014



VSS has successfully refinanced two secured bank loans, and has agreed a committed term sheet for the last remaining secured bank loan to be refinanced during 2014. \checkmark

Debt maturing in 2015 has been pushed forward and loan terms have been improved.





Political risk for operations in Russia







North Sea OSV market



Weaker market through 2014 than anticipated due to a combination of increased supply and periodically low activity.



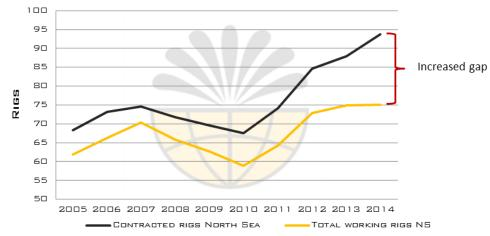
Reduced activity can mostly be explained by the growing gap between the number of rigs contracted and rigs actually working (see figure), as well as a strong cost focus among operators.



North Sea market is dependent on vessels leaving the region in order to see a continuous improvement, but periods with high activity is expected.



We still expect the activity in the region to be strong in the longer run, with the current cost saving initiatives from operators giving a more healthy E&P market (but also temporary reduced activity as a possible outcome).









VSS view on the long term offshore market



Currently modest growth in demand, but still prospects for a strong development in the demand for energy in the long run.



Modest profits also in the unconventional sector means that the increased supply from shale oil and other unconventional sources are not a threat against the oil price, but more a guarantor against an oil price rally.



Several operators are reporting to be cash negative after investments and dividend, which in the short run is a inevitably loss for investments.



Despite a changing energy mix, more offshore wells need to be drilled in order to meet future demand, and we expect the activity in the Arctic regions to increase.







ТО ВЕ ТНЕ

PREFERRED

PARTNER WITHIN

THE HARSH

ENVIRONMENT

OFFSHORE

MARKET WITH A

STRONG

FOCUS ON PEOPLE

AND TEAMWORK

-SIMPLY THE BEST



